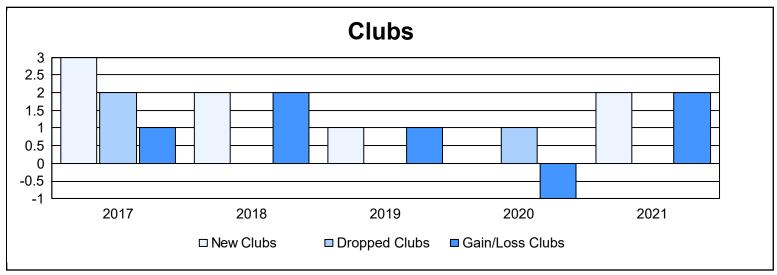
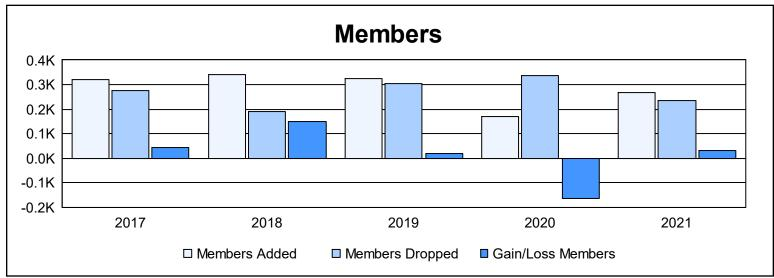
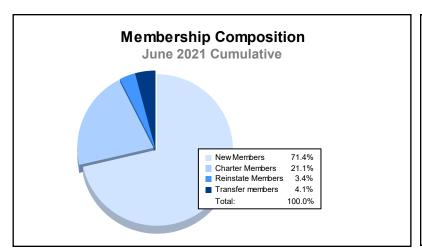
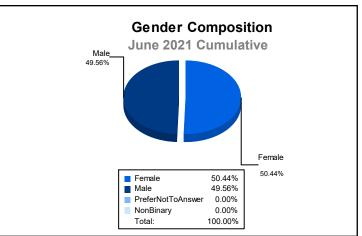
District LB 4 As of June 2021 Cumulative

Year	New Clubs	Dropped Clubs	Gain/ Loss Clubs	New Members	Charter Members	Reinstate Members	Transfer Members	Total Member Added	Total Members Dropped	Gain/ Loss Members
2016-2017	3	2	1	222	79	9	9	319	276	43
2017-2018	2	0	2	264	54	15	6	339	191	148
2018-2019	1	0	1	264	37	10	12	323	305	18
2019-2020	0	1	-1	134	5	21	11	171	336	-165
2020-2021	2	0	2	190	56	9	11	266	236	30
Average	2	1	1	215	46	13	10	284	269	15









MBR0065 Page 2 of 2 5/10/2022 2:53:54AM